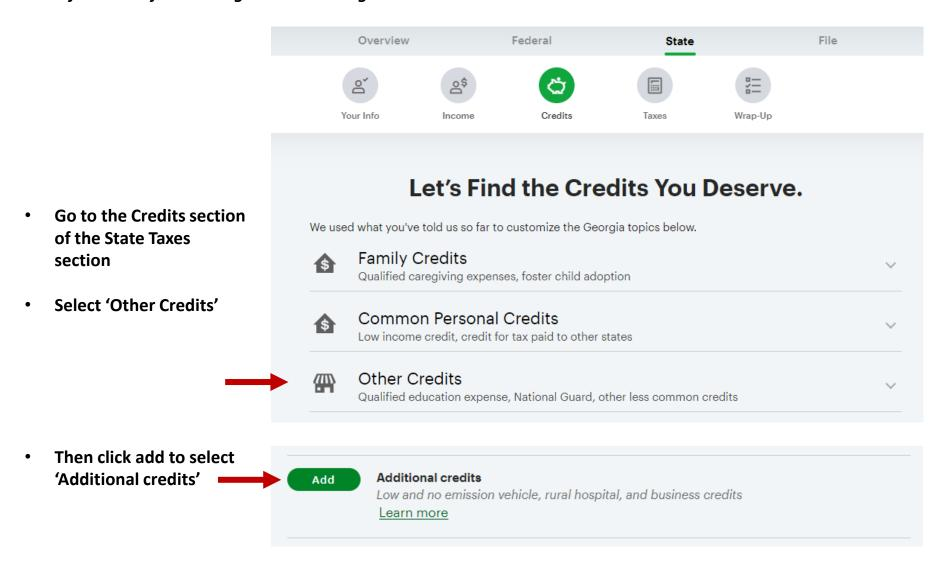
2023 Tips for Claiming the Qualified Rural Hospital Organization Expense ("QRHOE") Tax Credit using H&R Block

Although we cannot provide official tax advice regarding the credit, for your convenience, we are providing information for claiming the credit using H&R Block.



 On the Vehicle, Rural Hospital, and Other Miscellaneous and Business Credits screen, click the 'Add Credit' button

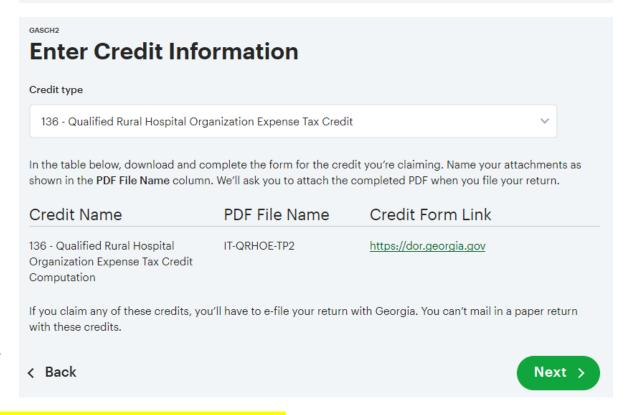
Vehicle, Rural Hospital, and Other Miscellaneous and Business Credits

Click Add Credit to tell us about your other credits.

If you add one of these credits, you must e-file your Georgia return.

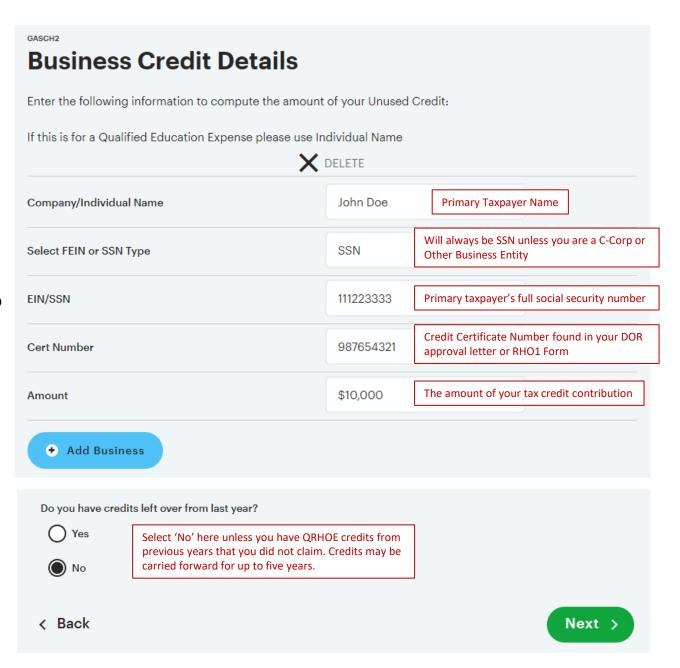


- On the Enter Credit Information screen, click the drop-down arrow in the Credit type box, and choose '136 - Qualified Rural Hospital Organization Expense Tax Credit'
- Click Next
- Note: H&R Block is requiring that all individuals claiming the rural hospital tax credit must upload a completed Form IT-QRHOE-TP2 ("TP2 Form") when they file their return with the state.



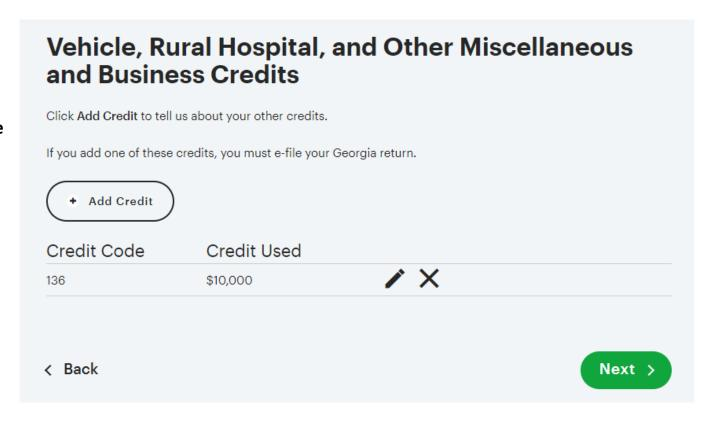
Click here to download and complete the fields of the TP2 Form.

- On the Business Credit
 Details screen, fill in each
 field, referencing Form IT QRHOE-RHO1 ("RHO1
 Form") that was emailed to
 you from Georgia HEART
- If you made more than one QRHOE tax credit contribution in 2023, click the 'Add Business' button to enter the additional contribution. The software will total the amounts once you click 'Next'



If you need another copy of your RHO1 Form, please email heart@georgiaheart.org

- You will now see your credit listed
- Click 'Next' to complete the process



- Note: If you did not reach the \$10,000 maximum in SALT (state and local) tax deductions, you may deduct your rural hospital contribution (up to that \$10,000 SALT cap).
 - In this situation, please enter the contribution in the Federal deductions section for state and local taxes in order to take a deduction for your HEART contribution as "additional state income taxes paid."